

Volume 1

### Welding Safety Catalogue 2018/19



## Index

Head Protection	3-6
Hard Hat, Lynrus Hood	
Eye & Face Protection	7-14
Welding Helmets, Goggle, Spectacles	
Respiratory Protection	15-24
Dust Masks, Helmet, Pre-Filter	
Hearing Protection	25-31
Earplugs	
Hand Protection	32-42
Gloves	
Body Protection	43-48
Overalls	
Foot Protection	49-60
Boots	
Accessories	61-63

Spats, Aprons, Socks







### **LEVEL OF RANGE**

#### Economy

Economy products refer to a segment of products that offer exceptional value in relation to price while complying with relevant quality and safety specifications. Economy products are manufactured to offer value and utility at the most competitive price.

#### Intermediate

Intermediate products refer to a segment of products that strike a balance between high quality engineering and good value. This range is designed to be highly usable and durable and manufactured to meet the requirements of most industries and customers.

#### Premium

Premium products refer to a segment of products that are of high value due to the unique design and engineering used to create a superior quality product. Premium products are manufactured specifically to emphasise their exclusivity or rarity.

## **Head Protection**

### **Head Protection**

At Select PPE, through our network of premium suppliers, we offer a range of safety helmets and head protection. These safety helmets and accessories offer secure and comfortable protection. Our range of head protection features elegant, lightweight shell designs, adjustable fittings and comfortable padding. The range of ratchet-adjustable designs uses the natural shape of the head to create a firm but comfortable fit, guaranteeing the user a superior level of comfort throughout the day.

#### HARD HAT

A hard hat is a type of helmet predominantly used in environments such as industrial or construction sites, to protect the head from injury due to falling objects, impact with other objects, debris, rain, and electric shock. Hard hats could be combined with face protection and hearing protection products.

EN 397	The standard industrial safety helmet standard
EN 14052	The standard for high performance industrial safety helmets
EN 12492	The standard for mountaineers
EN 50365	The standard for electrical insulation

#### BUMP CAP

A bump cap is a lightweight hard hat using a simplified suspension or padding and a chin strap. Bump caps are used where there is a possibility of scraping or bumping one's head on equipment or structure projections, but are not sufficient to absorb large impacts, such as that from a tool dropped from several stories.

EN 812	The standard for for industrial bump caps

NIKKI 2 CLOSED VENT HARD HAT



#### Features

- Material contains ultra violet inhibitor to protect and extend life of helmet
- Anti-glare peak
- Supporting ring for cap attachment spring
- Contoured rain channel for maximising lateral rigidity
- Slots for integration of accessories including earmuffs,
- visors and face shields
- Replaceable Lining
- Reinforced ribs for additional shell strength

#### NIKKI 2 CLOSED VENT HARD HAT Code: **P1935WH**

FLAME RETARDANT LYNRUS HOOD

Colour: Fern Green | Size: Universal

Colour: Various | Size: Universal



#### Specifications

- Lightweight HDPE Plastic
- 4 Point shock absorption
- SABS 1397:2003

FLAME RETARDANT LYNRUS HOOD



#### Features

- Coated with pyrovatex chemicals to render it flame retardant
- Covers the face and head as well as offering shoulder protection

#### **Specifications**

• 100% Cotton

Code: **P366** 

- Flame Retardant
- Washable

CAP



#### Features

- Slotted Integration for a wide range of accessories
- Supporting ridge for cap attachment spring
- Contoured rain channels offer maximum lateral rigidity
- Designed for use in industries where there is a potential of high temperatures
- 4 Point lightweight lining with soft absorbent crown & sweatband
- Unique sure grip one hand fastening system

Code: HEAD001/CAP/HEAT Colour: Silver | Size: Universal

NIKKI SILVER HEAT RESISTANT INDUSTRIAL SAFETY

#### Specifications

- Shell material: Nylon
- 4 Point shock absorption
- SABS 1397:2003

### Notes


## Eye & Face Protection

OPRIDE

### **Eye & Face Protection**

Every year, thousands of people suffer from eye injuries in the workplace. Of these injuries, the vast majority may have been avoided if suitable eye and face protection was used. Through our network of premium suppliers as well as our House Brands, Select PPE offers protectie eye and face solutions designed to not only fulfil the primary function of effective protection, but also to make the products comfortable and suitable for every user.

### WHAT TYPE OF PROTECTIONS SHOULD YOU CHOOSE? SAFETY SPECTACLES:

Protection for eyes against:

- Dust and fine particles
- Low energy impacts (mechanical resistance for an impact up to 45 m/s).
- Harmful rays: Ultraviolet (UV) / Infrared (IR).

#### GOGGLES

Protection for eyes against:

- Medium energy impacts (mechanical resistance for an impact of up to 120 m/s).
- The risk of intrusion by dust, fine particles or harmful chemical products
- (liquids, sprays, gas).
- The risk from molten metal projections.
- Harmful rays (UV / IR).

#### FACE SHIELDS:

Protection for the eyes and face against:

- Medium and high energy impacts from sparks or solid bodies, plus projections (liquids, molten metals) that can cause generalised facial injuries.
- Hazards from electric arc discharges caused by short-circuits.

• Harmful rays (UV / IR).

#### European Safety Standard for Personal Eye Protection: EN166: 2001

European standard, applying to all types of individual protection of the eye which protects from hazards likely to damaged the eye, expect for nuclear radiation, x-rays, laser emissions and infrared emitted by low-temperature sources. Does not apply to eye protection for which seperate standards exist (e.g. anti-laser eye protection, sunglasses for general use).

#### American National standard - Personal Eye and Face Protective Devices: ANSI/ISEA Z87:2015

This standard, provides minimum general requirements, test method, selection, use and maintenance of eye and face protection devices.

2 levels of protection:

Z87 marking = "Basic Impact" Z87+ marking = "High Impact"

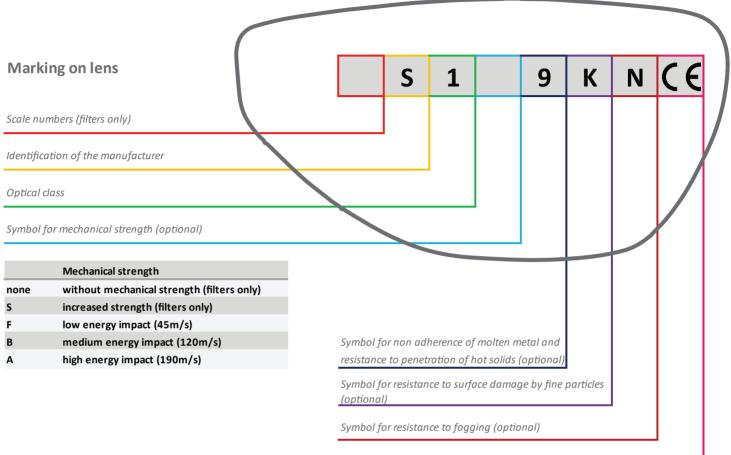
RISK TO THE EYE FROM HARMFUL RADIATIONS			
Zone	Wave Length	Environment	Eyesight damage
UV-A	215 - 380mm	Outdoor work Eye fatigue, Partial blindr Cataract, Sunshine	
UV-B	280 - 315mm	Sunlight, Industrial environment Cataract, Welder Flash, Arc Fla	
UV-C	100 - 280mm	Industrial environment, Welding	Cornea or Crystalline Lesions, Loss of eyesight
Blue-Light	400 - 480mm	Industrial environment, computer work, Outdoor work	Retinal Lesions, Loss of eyesight, Blurring degeneration (age), Retinitis pigmentosa
Infrared	780 - 1400mm 1400 - 2000mm	Electric welding, Molten work: Glassmaking, steel production Microwave processes, Sunlight	Retinal Lesions, Blurring degeneration (age), Retinitis pigmentosa, Corea or Crystalline Lesions



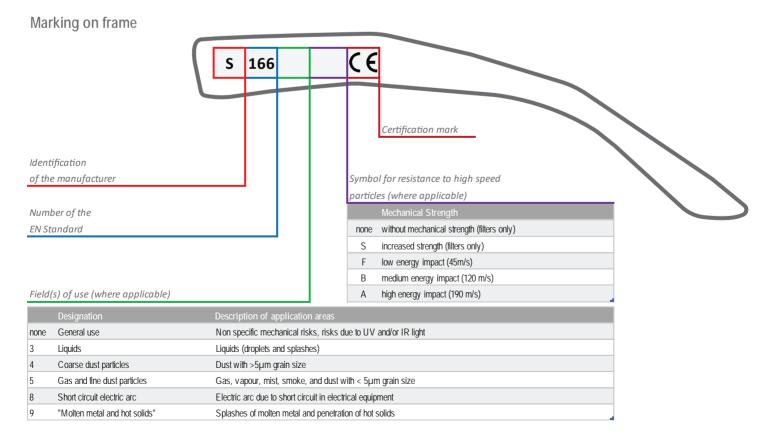




### **Eye & Face Protection**



Certification mark



9

### **Eye & Face Protection**

### Introduction

#### LENS TINTING AND COATINGS:

At Select PPE, through our network of premium suppliers, there are many lens colours, or tints available for your specific application.

#### The benefits and limitations of each shade

Some shades, such as orange, blue or purple, will allow more light in, which will blur colour perception. Therefore, those tints are not recommended for workers who must work with colour codes or traffic lights. On the other hand, amber, smoke or espresso lenses will reflect colours more accurately.

For outdoors, smoke shades are preferable, as well as mirror silver or blue. The last two protect against excessive glaring, UV rays and reduce reflection. Espresso lenses offer basically the same benefits, in addition to improving depth perception and reducing eye fatigue.

As for amber lenses, they improve contrast and are particulary efficient in low light. However, they are not designed for outdoor use.

Neon lighting is known to cause eye fatigue among workers. A blue-tint lens cancels yellow light, in addition to having a very pleasant effect on the human eye.

#### Coloured lenses, beyond eye protection

Many work accidents are caused by visual perception deficiency. Some tasks are riskier than others. For example, think about forklift operators driving from one building to another. The indoor / outdoor mirror lens has been specifically designed for them, as it reduces the changes in light intensity.

A hand, a foot or even a life could be saved with an improved depth and contrast perception when using different lens shades.

Lens Colour	Application	Glasses Type
Clear Lens	Impact Protection	
Black/Grey Lens	Outdoor use Glare protection	
Amber Lens	Outdoor use in low-light situations Enhances contrast	
Orange Lens	Meant for low-light use Offers a high contrast	
Blue Lens	Indoor use Offers a high contrast for situations where excessive sodium vapour or yellow light is present	
Mirrored Lens	Reduce glare	
Polarised Lens	Polarised finishes on lenses block intense reflected light Reduce eye-fatigue caused by glare	

#### Lens Tint Chart

FLIP FRONT WELDING HELMET



#### **Features**

- Optically correct
- Adjustable and comfortable headband
- Locking rachet
- Designed for optimal airflow and cooling
- Easily replaceable lense

#### FLIP FRONT WELDING HELMET Code: **P042**

Colour: Black | Size: 400mm X 200mm



Clear welding lens Code: P043 Size: 108mm X 51mm



Shade 10 welding lens Code: P044 Size: 108mm X 51mm

#### **Specifications**

• Polycarbonate Lens; Shade 10

PRIDE AUTO DARKENING WELDING HELMET



#### **Features**

- Auto darkening welding helmet for grinding and all purpose welding processes
- An outer PC filter for protection over a UV/IR filter
- UV/IR filter with layers of liquid crystal cells
- Automatically changes colour depending on welding operation and selections
- Ratchet knob for size adjustment and 4 holes for angle adjustment
- Easy Auto Darkening Filter (ADF) 4, 5, 7, 8, 9, 10, 11, 12 variation under EN379 PPE directives 89/686/EEC

#### **Specifications**

- ADF size: • Window size:
- Optical sensors:
- Light state:
- Dark State:
- Sensitivity:
- Delay control:
- Rechargeable battery:
- Helmet material:
  - Polypropylene (PP) Polycarbonate (PC)

COBRA AUTO DARKENING WELDING HELMET

0.5+2sec

via USB charger

5 Levels

Group 2: Shade 8, 9, 10, 11, 12

1 step delay: 0.1, 0.2, 0.3, 0.4sec

2 step delay: 0.1+2, 0.3+2 or

- Cover lens: • Sweatband:
- Polyester Fibre • Operating temperature: -5 to 55°C

Code: FNYBL-0034-JP-000 Colour: Black | Size: Universal

HELMET



#### **Features**

- Welding visor is constructed using engineering grade nylon 66
- Designed with the user in mind to increase user safety EN166 and comfort

#### **Specifications**

- EN 379 • EN175
- ANSI Z87.1

Code: FPLBL-0015-PR-000 Colour: Black | Size: Universal

PRIDE AUTO DARKENING WELDING HELMET

#### 133x114x10mm 94x43mm Δ 4 Group 1: Shade 5, 7



#### Features

- Soft nose bridge for comfort
- Soft side arms & maximum wearer comfort
- Comes standard with a spectacle cord
- Increased compatibility with PPE
- Anti-fog & Anti- scratch coating
- Increased robustness
- High resistance to particles
- Low energy impact

#### **Specifications**

Code: P8003 IMP

• Polycarbonate Lense, Shade 3

**PRIDE SHADE 3 LENS SPECTACLE** 

Colour: Green | Size: Universal

- EN166 Approved
- Optical class 1



#### Features

- Fixed window Welding Goggle green PVC frame
  Equiped with Green shade 5 Glass lens to filter glare and block radiant heat during welding process
- Lenses are interchangeable with welding helmets
   Long cize: 2" x 4 1/4"
- Lens size: 2" x 4 1/4"

#### PRIDE SHADE 5 GREEN GOGGLE Code: IPCCL-0013-PR-000 Colour: Green | Size: Universal



Clear welding lens Code: P043 Size: 108mm X 51mm

Shade 10 welding lens Code: P044 Size: 108mm X 51mm

#### **Specifications**

- Soft PVC frame indirect ventilation on top and bottom
- Lens: 1pc PC Clear lens + 1pc Green shade 5 glass lens, and with
- additional lens cushion inside to avoid scratch
- Polypropylene (PP) elastic band for adjustment
- Dimension : 20cm(L)x9cm(W)x9cm(H)
- EN166 and EN175 Approved

PRIDE KIVULI SAFETY SPECTACLE



#### Features

- Shade 5 spectacle with browguard
- Adjustable temples
- Large field of vision and outstanding fit for protection against welding sparks UV and IR radiation protection
- Comfort and design without hassle
- Standard nose bridge for comfort
- Extendable temples
- Maximum wearer comfort
- Increased compatibility with PPE
- Increased robustness
- High resistance to particles, low energy impact resistant
   12

### .

Code: IPCGR-0050-PR-000 Colour: Black | Size: Universal

PRIDE KIVULI SAFETY SPECTACLE

#### Specifications

- Anti-fog coating
- Anti-scratch coating
- Welding shade 5 lens offers Ultraviolet (UV) and Infrared (IR) protection
- EN 166 Approved

ASTROSPEC GREY SPECTACLE



#### Features

- Flexible 2K side arms and inclination
- Ventilation with labyrinth seal for comfortable climatic conditions
- Panoramic polycarbonate lens with integrated side protectors for optimum coverage of the eyes
- Flatfold
- New filter technology
- Perfect colour recognition conforms to uvex grey sunglare filters
- UV and IR radiation protection
- Protects against welding sparks

ASTROSPEC GREY SPECTACLE Code: IPCGR-0004-UV-000 Colour: Black-Green | Size: Universal

#### Specifications

- Weight 37g
- 2,2 mm thickness
- Uvex infradur plus coating
- Grey LensPC Material
- EN 166 and EN 169 Approved

WRAPAROUND GREY SPECTACLE Code: IPCGR-0009-UV-000 Colour: Black-Green | Size: Universal

#### Features

- Comfortable welding overspec
- Super panoramic lens with 180° view
- Excellent, pressure-free fit
- Efficient indirect ventilation due to special sidearm design
- Temple length adjustment
- Uvex dou-flex temples for maximum wearer comfort
- New filter technology
- Perfect colour recognition conforms to Uvex grey
- sunglare filters
- UV and IR radiation protection
- Protects against welding sparks

#### **Specifications**

- Weight 47g
- 4 positions length adjustability
- 2.4 mm thickness
- Uvex infradur coating
- PC Material
- EN 166 and EN 169 Approved



WRAPAROUND GREY SPECTACLE








### **Respiratory Protection**

Through its network of premium suppliers, Select PPE offers you a wide range of disposable, reusable, powered and supplied air respirators for protection against gases, vapours and particulates. This allows you to choose the level and type of protection, comfort, style and maintenance requirements you need to work safely, comfortably and effectively.

#### Four step Guide

Before selecting Respiratory Protective Equipment (RPE), a full risk assessment must be carried out in accordance with the relevant health and safety legislation. Where respirators are used in the workplace, a formal RPE programme should be implemented. It should include:

- Identification of the hazard and risk assessment.
- Education and training must be properly emphasised and conducted.
- Maintenance, cleaning and storage programmes must be established and routinely followed for reusable respirators.
- The whole programme must also be reviewed at regular intervals.

#### To correctly select RPE four basic steps should be followed:

#### 1. Identify the potential hazard.

Before any selection of respiratory protective equipment can be made, it is important to identify the hazard against which you wish to protect. These hazards can be divided into dusts, mists, fumes, gases and vapours. Consideration may need to be given to oxygen deficiency and even extremes of temperature. No respirator is ideal for all these types of hazard. For example, respirators fitted with dust filters will not protect against gases or vapours and gas/vapour filters will not protect against dusts.

#### 2. Understand and assess the contaminant's potential health effects.

Once the material against which you wish to provide protection has been identified, it is important to understand how that contaminant may affect your body. This information forms a vital part of the training the users receive and allows them to understand why they should wear the equipment provided. Also assess the level of contaminant in the workplace versus its Workplace Exposure Limit (WEL).

#### 3. Select the appropriate Respiratory Protective Equipment (RPE).

The RPE comes in a wide variety of types, each suitable for a particular range of applications. Although the type of application of certain RPE may overlap, no respirator is ideal for all applications and care should be taken to understand the limitations of any respirator before selection. The respirator selected must be correct for the work, the environment and the wearer, and not interfere with other PPE.

#### 4. Train the employees in the use and care of the respirator.

Once the respirator has been correctly selected for a hazard, the application and the individual wearer, it is essential to train the wearer in the correct fitting, use, maintenance and care of the respirator. It is also important to demonstrate the fitting of the respirator and how to conduct a face fit check. A Face Fit test should be performed on wearers of respirators with tight fitting facepieces i.e. disposable respirators and reusable half or full face masks. 16









There are three main types of respiratory protection available:

#### **Disposable Respirators**

- Ideal for most industries and applications where wearers require particulate protection e.g. dusts and mists.
- A choice of cup-shape or flat-fold, valved or unvalved and also the option to protect against ozone and nuisance levels of organic vapours and acid gases.
- Available in two types to satisfy single shift use (NR) and reusable (R) requirements.
- Lightweight and maintenance free.
- Comfortable, convenient and easy to use.

#### **Reusable Half and Full Face Respirators**

- Offers protection against particulates, gases and vapours, and combinations of the two.
- These respirators have integrated or replaceable filters and parts. They may be cleaned, stored and reused provided that they are in good condition.
- Full face respirators also offer integrated eye and face protection.
- Many models are fully maintainable.

#### **Powered Air & Supplied Air Systems**

- Offer protection against dusts, mists, fumes, gases, vapours and combination hazards e.g. paint spray.
- May offer integrated eye, face, head, neck and hearing protection in one system avoiding incompatibility issues between items of Personal Protective Equipment (PPE) items.
- Modular system allows for the combination of parts as ore's environment or application changes providing the ultimate in flexibility and ease of use.
- No increase in breathing resistance means more comfort and longer wear time.
- Usable by a wide range of users regardless of facial characteristics; shape, size, etc.



Disposable

Disposable Half Face

Reusable Full Face

Reusable Half-Face

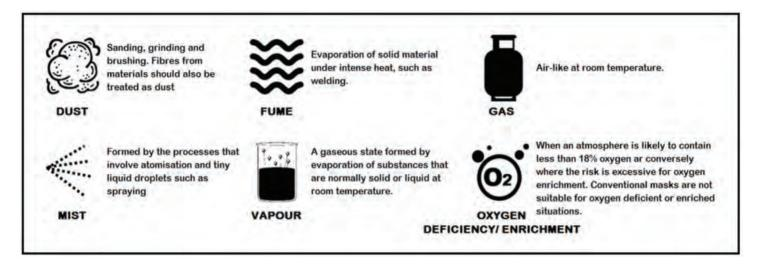


Powered & Supplied Air

### **Respiratory Protection**

### Introduction

#### Identify the Hazards



Application		Performance Level
	Rust, Metal Particles, Filler	FFP1
	Concrete, Stone	FFP1
Sanding,	Cement, Wood, Steel	FFP2
Cutting, Drilling	Paints/ Varnish/ Anti-rust coating	FFP2
	Steel, Stainless Steel	FFP3
	Anti-Fouling Varnish	FFP3
Low temperature / oil spray		FFP2
	Mild Steel, Zink (Autogen, MIG/MIK)	FFP2
Welding	Stainless steel (Electrodes)	FFP2
	Soldering	FFP2
Work with Asbestos	Small amounts infrequent exposure	FFP3
Work with Glass and Mineral fibres		FFP2
Waste Sorting		FFP2
	Paint spray	FFP3
Spraying	Pesticides (water based)	FFP4
Utility Maintenance (e.g. filter change)		FFP3
Allergies	Pollen, Animal dander	FFP1
Allergies	Grain dust	FFP2
	Mould / Fungus	FFP2
Contact with:	Bacteria	FFP2
	Diesel exhaust/Smoke	FFP2

### **Respiratory Protection**

#### Select the Correct Respirator

Once you have selected the protection factor you require, consider whether you need a cup-shaped respirator, or a foldable respirator, whether it has buckled straps and whether it is valved or not.

#### **Cup-shaped respirators**

- Convex shape, nose clip and twin strap design
- Easy to fit
- Durable, collapse resistant shell

#### **Buckle Strap respirators**

Robust and durable design provides multishift capability and secure feel


#### **Foldable Respirators**

• Ultra soft, flexible and comfortable fit resulting from the multiple panel design

#### **Valved Respirators**

- Effective removal of heat build-up provides a cooler and more comfortable wear
- Provides longer continuous wear time
- Reduces risk of fogging of spectacles and eyewear

#### **Reusable Respiratory Protection**











### **Respiratory Protection**

### Introduction

#### Identifying the Hazards:

Application	Hazard	Typical Protection
	Solvent-Based Paint**	A2P3 R
	Anti-Fouling Paint Spraying/ Grinding	A2P3 R
Painting, Spraying, Vanishing,	Water Soluble Paint	A1P2 R
Coating	Solvents, Resins, Synthetic Resins**	A2P3 R
	Latex-Paint, Residual Solvents	A2P3 R
	Wood Preservatives	A1P2 R
Maintenance	Disinfection, Cleaning*	ABEK1P2 R
Decoration	Spray-On Glue, Foam, Varnish, Adhesive	A1P2 R
Waste Removal	Bacteria, Spores, Odours	A1P2 R
Agriculture	Pesticides, Insecticides	ABEK1P2 R
Wood Treatment	Bonding, Spray-On Glue	A2P3 R
	Tarring	A2P3 R
Construction, Grinding, Cutting, Drilling	Sealing	A1P2 R
Cutting, Drining	Spray Foam Insulation	A1P2 R
	Organic Solvent / with boiling point less than 65OC	AXP3 R
	Ammonia Based Paint Remover	ABEK
Coating	Polyurethane Coating**	ABEK1P3 R
	Solvent Based Varnish	A2
	Water Based Varnish	A1
Bonding	Solvent Containing Varnish	A1
Handling	Sulphur Dioxide	ABE
	Hydrochloric Acid	ABE
	Liquid Manure	ABEK
Handling	Ammonia	K
	Formaldehyde	A1 + Form
	Hazardous goods storage/ transport	ABEK1P3 R

Warning: This guide is only an outline. It should not be used as the only means for selecting a respirator. Details regarding performance and limitations are set out on the respirator package and user instructions. Before using any of these respirators, the wearer must read and understand the user instructions for each product. Specific country legislation must be observed.

\* excluding Formaldehyde.

#### Check the Risk:

Application limits for reusable half and full-face masks

Filter Classification	NPF* with Half Mask	NPF* with Full Face Mask
P1	4 x OEL	P1 5 x OEL
P2	10 x OEL	10 x OEL
P3	50 x OEL	200*** x OEL
Class 1 Gas and Vapour	10 x OEL or 1000ppm	200*** x OEL or 1000ppm
filters	(whichever is lower)	(whichever is lower)
Class 2 Gas and Vapour	10 x OEL or 1000ppm	200*** x OEL or 5000ppm
filters	(whichever is lower)	(whichever is lower)

AX-Filter for low boiling point (organic composition with a low boiling point under 65°C). A1 and A2 Filters for organic vapour with a boiling point above 65°C.

\* Country APF should be used where available.

\*\* OEL please use local exposure limit.

\*\*\* Not the NPF.

OEL = Occupational Exposure Limit

NPF = Nominal Protection Factor

ppm = parts per million

#### **Fitting Instructions**

- 1. Cup the respirator in your hand with the nose piece at your fingertips allowing the headbands to hang freely below your hand.
- 2. Position the respirator under your chin with the nose piece up.
- 3. Pull the top strap over your head resting it high at the top back of your head. Pull the bottom strap over your head and position it around the neck below the ears.
- 4. Place the fingertips of both hands at the top of the metal nose piece. Mould the nose piece to the shape of your nose by pushing inward while moving your fingertips down both sides of the nose piece. Pinching the nose piece using one hand may result in less effective respirator performance.
- 5. The seal of the respirator on the face should be fit-checked prior to wearing in the work area. A) Cover the front of the respirator with both hands, being careful not to disturb the position of the respirator. B) Inhale sharply. A negative pressure should be felt inside the respirator. If any leakage is detected, adjust position of respirator and/ or tension of strap. Retest the seal. Repeat the procedure until the respirator is sealed properly.

Respiratory protection is only effective if it is selected correctly, fitted and worn throughout the time when the wearer is exposed to hazards.

Urgent Notice:

- 1. Never have a full beard or any facial hair when using a respirator. Facial hair can limit the effectiveness of a respirator's face-to-facepiece seal.
- 2. Always replace disposable respirators with every use. These respirators are not designed for repeated use.









#### Specifications

- Shelf life: 4 years
- Dimensions 155 mm x 115 mm
- Weight Excl. package: 12.3 g
- EN 149

FFP2 CARBON DUST MASK Code: P1960 Colour: White | Size: Universal

#### \_

FFP2 VALVED FLEECE WELDED DUST MASK

FFP2 CARBON DUST MASK

**Features** 

 Materials: Particle filter:

Head strap:

• Construction:

**Exhalation** valve

• Working principle:

Nose clip:

body:

disc.

• Protection against particles

Technostat / Synsafe®

The filtering face piece Zenith consists of several material layers, these are patented under the name Synsafe / technostat material

Particle filtration by Synsafe /

textile rubber band

tinplate

nylon

rubber

technostat

- FeaturesElectrostatic charged filter media with a low breathing resistance
- Superior Filter Media
- Adjustable
- Effectively reducing heat and CO<sub>2</sub> build up resulting in higher worker productivity and comfort
- Specifications
- SABS approved
  Metal nose clip

3M<sup>™</sup> DISPOSABLE RESPIRATOR, FFP2, VALVED, 8822



#### Features

- Provides lightweight, comfortable and effective protection against dust and mist
- The convex shape, twin strap design, nose foam and nose clip ensure comfortable wear
- 3M<sup>™</sup> Cool Flow Valve: Effective removal of heat build up provides a cooler and more comfortable wear, Removes exhaled air and minimises the risk of misting eyewear
- Reliable, effective protection against fine particles. Colour coded straps, blue = FFP2 (APF 10)

#### 3M™ DISPOSABLE RESPIRATOR, FFP2, VALVED, 8822 Code: **P877** Colour: White | Size: Universal

#### Specifications

- Exhalation Valve
- Nuisance Odour Relief, up to 12 x TLV



#### Features

- The Speedglas<sup>™</sup> 9100 FX Air welding shield is a flip-up combination of an auto darkening welding shield and a high impact protective visor
- Same Welding protection features as Speedglas 9100FX
- Revolutionary designed airflow ducts result in improved respiratory comfort
- Factory calibrated Air Filter Unit with automatic airflow control circuitry and low flow alarm
- Optional Gas and nuisance odour filter available

#### Specifications

- NiMH Battery Pack with Smart Charger
- EN 175: B Approved

WELDING PRE FILTER

Code: **RVMVC-0005-3M-000** Colour: **White** | Size: **Universal** 

WELDING PRE FILTER

SPEEDGLASS HELMET WITH ADFLO



#### Features

- Particulate prefilter
- Replacement part
- Replacement particulate prefilter for 3M<sup>™</sup> Adflo<sup>™</sup>
- Powered Air Purifying Respirator (PAPR)
- Installs into the Adflo turbo filter cover between the spark arrestor and the High Efficiency particulate filter



• ANSI Z87.1-2010






# Hearing Protection

### **Hearing Protection**

Select PPE offers a wide range of Hearing Protection Devices (HPD's) from our network of premium suppliers as well as from our House Brands, to assure you select the correct HPD and have sufficient protection.

Issuing an employee with hearing protection should really be considered a last resort when all other options have been explored. There are many ways to reduce noise levels before they even reach the ear including screens, enclosures, acoustic jackets to name a few. Modern machinery should be engineered to keep noise levels as low as practical as detailed in The Supply of Machinery (Safety) Regulations 2008. If noise levels are still high, this should be clearly stated on the machinery concerned. Many noise sources cannot be reduced in practice, and it is in this event that individual protection should be evaluated. A full risk assessment should be carried out by suitably qualified persons who can measure the relevant levels and advise of the level of protection needed.

#### Who needs protection

A worker in a noisy press shop or using pneumatic tools would need some form of protection but what about the cleaner using a vacuum for 8 hours a day or a worker in a busy restaurant? Areas where some form of hearing protection may be needed vary considerably and only an accurate Risk Assessment and noise survey can give a definitive answer. In simple terms, if you cannot hold a normal conversation with another person who is within 2 metres then you may need some form of protection. Lower noise levels for long periods can be just as damaging as short-term exposure to higher levels.

#### More is not always better...

The better the protection, the more the hearing is protected? This may seem to be the obvious solution to noise in the workplace but this is one of the few situations where this does not apply. Using very high levels of protection can have the effect of isolating the worker. They will be unable to communicate verbally and have to remove the ear protection to have a verbal conversation. In very high noise levels this short exposure can have serious implications. Noise levels should be reduced to a "safe" level only so that the wearer can still hear what is going on around him. Consider a worker in danger, would he hear a shouted warning from a nearby colleague? This means that different ear protection may need to be worn in different areas so that noise levels are reduced to a safe level, yet still allow communication. In practice levels of 75 - 85dB at the ear are optimal but you should not reduce these levels below 70dB or allow them to exceed 85dB.

#### Hearing loss

Exposure to high levels of noise, typically over 87dB can cause damage to a person's hearing that is permanent. Thousands of people have damaged hearing directly as a result of excessive noise at work. Loss of hearing is not the only problem when exposed to high noise levels, tinnitus (a constant ringing or buzzing in the ears) can be a permanent distressing condition which can be life altering. Hearing loss can be slow to become noticeable, with slight losses over many years. Others around will often become aware of the loss in someone's hearing first, with the individual themselves not noticing anything for several years, by which time the damage is done and irreversible.

#### SELECTING THE PROPER EARPLUG

Fit-testing allows one to try on a variety of hearing protectors that may be suitable. Often, one's first choice of earplugs is not the best. Our network of premium suppliers offers various fit testing programs. Let us fit-test you today. Here are some selection tips that have proven useful in one-on-one training.

#### SELECTING THE PROPER EARPLUG

Average weighted noise level (dB)	Select a protector with an SNR of
85-90	20 or less
90-95	20-30
95-100	25-30
100-105	30 or more

### **Hearing Protection**

#### Types of HPD's

- 1. Foam earplugs are available in various styles and can offer very high levels of protection. The type of foam used can also be adjusted to give different levels of protection for lower noise levels. While some styles can be washed, dried and re-used they are more typically disposed of at the end of the shift. Various dispensing systems are available with a very low cost per plug. This style of protection can come in standard, corded or detectable versions for use in the food industry. While cheap to buy they require careful fitting and have to be rolled between thumb and forefinger to compress the foam before insertion. We would not recommend these in dirty environments or where they need to be frequently removed.
- 2. Detectable earplugs are generally confined to the food industry where they can be detected if lost, potentially into the product being processed. Typically, they are similar to standard plugs but have an added metallic component such as a brass ball bearing incorporated into the earplug for detection by automated scanning equipment and are usually coloured blue.
- 3. Flanged earplugs can be made of silicon rubber or thermoplastic and are more expensive than foam plugs. They tend to offer lower protection levels but are easier to insert and remove without the need to touch the contact surface. They are often described as re-usable earplugs as they are easy to wash and dry but in practice still tend to be discarded at the end of the shift.
- 4. Ear bands or semi-inserts are part way between earplugs and earmuffs. Various styles are available and comprise of a foam plug which is held in place by a plastic band over the head or around the neck. More expensive than the two options above, they can be economic choices as the foam plug can usually be replaced. They are easy to use and remove and do not require the user to touch the foam plug which is important if the user has contaminated hands or is wearing gloves.
- 5. Earmuffs are one of the more expensive options but are re-usable and can be incorporated with other protective equipment such as safety helmets. Available with a wide range of protection levels and fitting options, for example headbands, neckbands, helmet mounts. There are also electronic versions for communications, entertainment and control of noise levels but these can be expensive to buy and maintain.

#### **GENERAL EARPLUG SHAPES**



• SIZE:

Look at the ear canal opening to determine whether a different size would be helpful. Women often have smaller ear canals than men do.

• SHAPE:

Ear canal openings may appear as round, oval or a slit. A foam earplug often fills an oval or slit in the ear canal.

• EASE OF INSERTION: An earplug with a stem may be easier to insert.







27

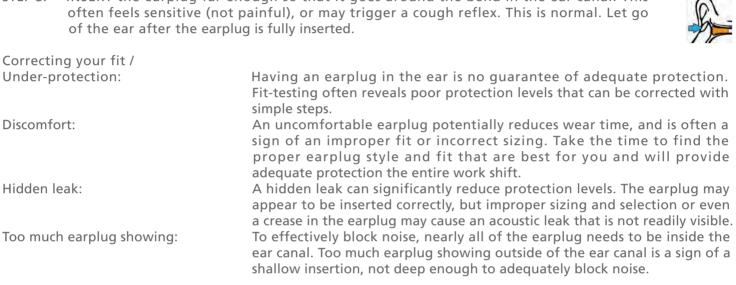
### **Hearing Protection**

### Introduction

#### HOW TO PROPERLY INSERT EARPLUGS

- ROLL For roll-down foam earplugs, start rolling the foam gently to avoid creases. Then roll STEP 1. firmly to make the cylinder as small and stiff as possible. Move quickly to next step so that the earplug doesn't expand before insertion.
- PULL Reach over the head to pull OUT (or for some people, pull UP or BACK) on the STEP 2: outer ear. Have someone observe and give you feedback about which pull-direction is most effective in opening the ear canal for a better fit.
- STEP 3: INSERT the earplug far enough so that it goes around the bend in the ear canal. This often feels sensitive (not painful), or may trigger a cough reflex. This is normal. Let go of the ear after the earplug is fully inserted.





#### Hearing protection: Choosing the right product using the SNR method

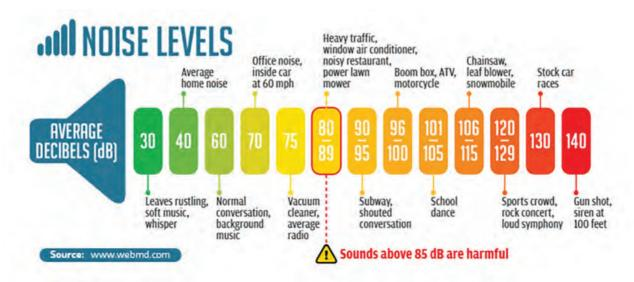
Goal = noise level - SNR value

The objective when choosing suitable hearing protection is to achieve an effective residual noise level of between 75 dB and 80 dB for the wearer. If sound absorption is too high (over-protection), this may result in an inability to communicate and cause feelings of isolation.

Example:

Noise level 100 dB - SNR 26 dB = 74 dB

Examples of Noise:



**REUSABLE CORDED PERFECT FIT EARPLUGS** 



#### Features

- Corded triple flanged earplug that provides multi-surface sealing
- Made from non-toxic highly durable silicone rubber
- Used when noise reduction rating of 26 decibels (dB) or less is required
- To be used in areas of 110dB or less

#### Specifications

Code: **P1946** 

- Silicone rubber material
- EN 352-2
- SABS Compliant
- NRR: 26dB

DISPOSABLE UNCORDED EARPLUGS Code: P332 XFI Colour: Lime | Size: Universal

**REUSABLE CORDED PERFECT FIT EARPLUGS** 

Colour: Orange | Size: Universal



**DISPOSABLE UNCORDED EARPLUGS** 

**REUSABLE CORDED WHISPER EARPLUGS** 



#### Features

- This ergonomically pre-shaped earplug provide very strong insulation
- Soft foam earplugs provide a high level of comfort, even when worn for extended periods
- Cordless
- Patent x-grip technology reduces contact pressure in the ear canal and makes it significantly easier to remove the earplug
- Suitable to use in extremely loud environments

#### Specifications

- Non allergenic polyurethane foam material
- EN 352-2
- SABS Compliant
- SNR: 37dB

REUSABLE CORDED WHISPER EARPLUGS Code: **P585** Colour: **Orange** | Size: **Universal** 



#### Features

- Dirt-repellent earplug surface
- Increases wearer comfort
- Easy-to-clean reusable corded earplugs
- Hygienic storage in a box

#### Specifications

- Thermoplastic elastomer (TPE) earplug
- Polypropylene / Polyester cord
- EN 352-2
- SABS Compliant
- SNR: 23dB



#### **Features**

- Fits well under welding helmetsSemi-soft cup surface decreases scratch sound transmission
- Two-point suspension adds wearing comfort
- A hygiene kit is available for replacement of sealing rings and damping pads

#### **Specifications** • NRR: 17dB

Code: **TBA** 

**PELTOR WELDING EARMUFFS** 

Colour: Black | Size: Universal



#### **Features**

• Medium attenuation small compact cup 107-112dB • Protection against industrial noise

#### **ORANGE SONO EAR DEFENDER EARMUFF** Code: EPLOR-0025-JP-000 Colour: Grey / Orange / Black | Size: Universal

**Specifications** • SNR 32db

• (DB) 107-112



### Notes




### **Hand Protection**

Through our network of premium suppliers, as well as our house brands, Select PPE offers a comprehensive portfolio of hand protection, suitable for your every need. Combining comfort, protection and ergonomics for user safety, our range of gloves is suited for all uses in amy environment. Our aim is to guarantee comfort, safety and suitability - at an affordable price.

#### **Knitted gloves**

Knitted gloves are produced on automated machines ensuring consistency during production. A variety of yarns are used with carefully selected properties to give excellent cut resistance, dexterity and breathability. A wide range of coatings may be applied to enhance physical properties such as grip, chemical protection and liquid resistance amongst others.

#### Cut and sewn gloves

Cut and Sewn gloves, as the name suggests are made by sewing together the individual pieces of the glove usually by hand. This may result in slight differences in glove sizing, for example, and also introduces possible weaknesses in seams and stitching. This method is most commonly used in raditional leather gloves, but also used with other synthetic materials.

#### Supported gloves

Supported gloves are usually based on a knitted liner which is then dipped in the coating material. These gloves offer good all-round performance and are available with various coatings, nitrile rubber and Polyvinyl Chloride (PVC) being the most common.

#### Unsupported gloves

Un-supported gloves are similar to supported gloves, but do not have the inner liner. These can be made from a variety of materials suachh as latex, nitrile, PVC or mixtures of different compounds.

#### The choice and combination of raw materials during manufacturing is essential to ensure the expected results:

- Natural Latex: Excellent resistance to equeous chemical products.
- Neoprene: resists diluted acids and petroleum products.
- NBR (Nitrile Butadiene Rubber): Excellent resistance to petrolium products and solvents as well as to perforation.
- PVC: Very high abrasion resistance.
- Butyl: Good resistance to ethers and ketones.

#### Selecting the correct safety gloves

There are many factors that must be considered when selecting the appropriate safety gloves. To help you make the best choice, clear guidelines include helpful symbols for selecting safety gloves for specific application.

- 1. Identify and classify risk potential What is the main risk for users in the workplace?
- The symbols provide initial guidance to help you choose the right category for the appropriate safety gloves. 2. Determine individual requirements of the safety gloves. Which activities will primarily be carried out at the workplace in guestion?

. Will the nature of the work require precision, entail interchangeable all-round activities or place high demands on the wearer and the safety gloves?

Precision	All-round	Heavy duty
Activities where a high level of sensitivity is necessary.	General, multiple activities for which robust, stable safety gloves are required.	Tough activities requiring extremely robust, abrasion resistant safety gloves.
Examples: fine assembly work, working with small parts (e.g. screws), operating controls, end inspection.	Examples: servicing, transport work, light metal processing, standard assembly work, maintenance.	Examples: heavy transport work (e.g. pallet transport), construction, servicing.

### **Hand Protection**

### Introduction

#### 3. Define the application environment. Identify the general conditions of the workplace.

Will activities be carried out in wet / oily, damp or dry working conditions? All our safety gloves come with one of these 3 environment classification recommendations. The degree of suitability is determined by the respective amplitude level.

Working areas that do not have any moisture (water, oil, fat, cooling lubricant, etc.). Safety gloves for these conditions are extremely breathable. Examples: quality control, assembly work, distribution, end processing.

Working areas with some moisture. Safety gloves for these conditions are less breathable. The water/oil-repelling coating is crucial and guarantees slip-resistance. Examples: oil-coated parts, changing between dry and damp working environments.

Working areas in which hands should be protected from liquids (not chemicals). Sealed safety gloves with high slip-resistance are necessary. Examples: removing oily/wet parts from machines, outdoor activities (weather-related humidity).

#### Hand Protection – Standards & Legislations

#### **Protective Gloves: General Requirements**

#### EN 420 2003 + A1: 2009

This standard defines the general requirements for glove design and construction, innocuousness, cleaning instructions, electrostatic properties, sizing, dexterity, water vapour transmission and absorption along with marking and information.

#### PROTECTIVE GLOVES AGAINST MECHANICAL RISKS

#### EN 388 - 2016 EN388:2003

Standard specifies physical and mechanical aggression caused by abrasion, blade cut, tearing and puncture. EN388:2016 updates the existing standard with this new test method for abrasion, blade cut & impact resistance. EN ISO 13997:1999 (TDM test) records cut results as a Newton value - the force of the blade on the glove material needed to cut through the material 20mm. The results are represented on a scale A-F.

#### The 'mechanical risks' pictogram is accompanied by a 6-unit code (a-f).

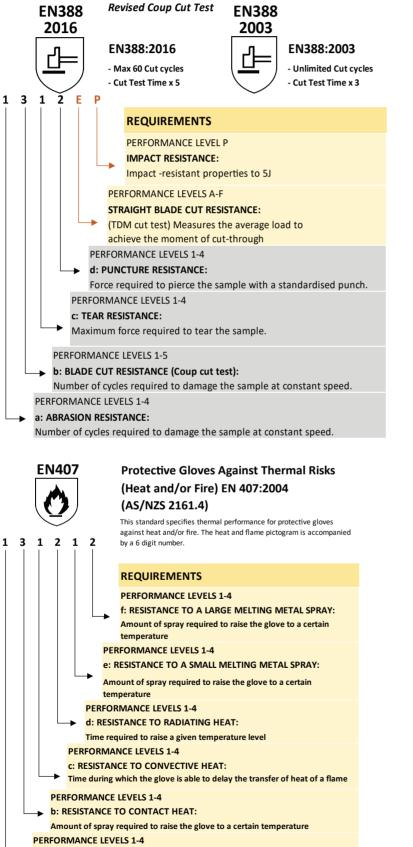
- a. Abrasion Resistance
  - Based on the number of cycles required through the same glove.
- b. Blade cut Resistance
  - Based on the number of cycles required to cut through the sample at a constant speed.
- c. Tear resistance
- Based on the amount of force required to tear the sample.
- d. Puncture Resistance
- Based on the amount of force required to pierce the sample with a standard-sized point.
- e. ISO Cut Resistance

Based on the force required to cut through a sample using a specified cut test machine under specified conditions.

### **Hand Protection**

#### **EN Impact Protection**

Based on the measured transmission of energy and force when the sample experienced a dropped load.



<sup>►</sup> a: RESISTANCE TO FLAMMABILITY:

Amount of spray required to raise the glove to a certain temperature

**Hand Protection** 

### Introduction

AKL EN374

\*

N374

### **B: RESISTANCE TO CONTACT HEAT:**

PERFORMANCE LEVEL	CONTACT TEMPERATURE (°C)	THRESHOLD TIME (Seconds)
1	100 °C	≥15s
2	250 °C	≥15s
3	350 °C	≥15s
4	500 °C	≥15s

EN12477: Protective gloves for welders

This standard specifies how the gloves are designed to provide protection for both hand and wrist while welding or similar work, this is a combination from testing EN 388 and EN 407. Welding gloves shall provide resistance to small splashes of molten metal, short exposure to convective heat, to radiant heat and to contact heat. The welding gloves shall give protection from mechanical risks as well.

Type A refers to gloves that provide a higher protection against heat.

Type B refers to gloves that provide a lower protection against heat, but are more flexible and pliable.

#### Standard for manual metal welding

REQUIREMENTS (EN LEVELS)	TYPE A	TYPE B (HIGH DEXTERITY, TIG, WELDING)
Abrasion	2	1
Cut	1	1
Tear	2	1
Puncture	2	1
Burning Behaviour	3	2
Contact Heat	1	1
Convective Heat	2	-
Small Splashes	3	2
Dexterity	1	4

Type B gloves are recommended when high dexterity is required (e.g., TIG welding), while Type A gloves are recommended for other welding processes. Type A or B is to be marked on the products, its packaging, and in the instructions for use

#### Protective Gloves: Against Chemicals and Micro-Organisms (AS/NZS 2161.3)

EN 374-1: 2003 (AS/NZS 2161 .10.1) This European standard specifies the requirements for gloves to protect the user against chemicals and/or micro-organisms and defines terms to be used.

**EN 374-2:2003 (AS/NZS 2161 .10.2)** This European Standard specifies a test method for the penetration resistance of gloves that protect against chemicals and /or micro-organisms.

**EN 374-3: 2003 (AS/NZS 2161 .10.3)** This European Standard specifies the determination of the resistance of protective glove materials to permeation by potentially hazardous nongaseous chemicals under the condition of continuous contact.

Gloves must prove that they are an effective barrier against liquids and microorganisms. Performance levels are according to Acceptable Quality Levels (AQL) whereby samples are taken from a batch of gloves and tested during production for pinholes and leaks by either inflation with air or by filling with water. Gloves must meet at least level 2, to be considered micro-organism resistant. (Level 1 = AQL 4.0) (Level 2 = AQL 1.5) (Level 3 = AQL 0.65)

The "Low Chemical Resistant" or "Waterproof" glove pictogram is to be used for those gloves that do not achieve a breakthrough time of at least 30 minutes against at least three chemicals from the defined list, but which comply with the penetration test.

### **Hand Protection**

Code	Chemical	Class
А	Methanol	Primary alcohol
В	Acetone	Ketone
С	Acetonitrile	Nitrile compound
D	Dichloromethane	Chlorinated paraffin
ш	Carbon disulphide	Sulphur containing organic compound
F	Toluene	F Aromatic hydrocarbon
G	Diethylamine	Amine
Н	Tetrahydrofuran	Hetero-cyclic and ether compound
J	Ethyl acetate	Ester
К	n-Heptane	Saturated hydrocarbon
	K Sodium hydroxide 40%	Inorganic base
	Sulphuric acid 96%	Inorganic Mineral Acid

Passage time measured (min)	Performance index to permeation
> 10	1
> 30	2
≻ 60	3
▶ 120	4
> 240	5
▶ 480	6

### EN1149

Protective Clothing: Electrostatic Properties

#### EN 1149 - 1:2006

This European Standard specifies a test method for materials intended to be used in the manufacturing of electrostatic dissipative protective clothing (or gloves) to avoid incendiary discharge. This test method is not applicable for materials to be used in the manufacturing of protection clothing or gloves against mains voltages.

### EN 1149 - 5:2008

Protective Clothing - Electrostatic Properties - Part 5. Material Performance and Design Requirements. This European standard is part of a series of standards for test methods and requirements for electrostatic properties of protective clothing. The standard specifies material and design requirements for garments used as part of a total earthed system, to avoid incendiary discharges. The requirements may not be sufficient in oxygen enriched flammable atmospheres. This standard is not applicable for protection against mains voltages.



### ESD GLOVES

ESD gloves are used to divert static electricity. Surface resistivity is tested according to methods specified in EN1149-1 but test samples must meet the requirements of EN1149-5.



### CE Food Safe

European legislation with respect to Food Contact Materials (Directive EC1935/2004) requires that food contact materials shall not transfer their ingredients to food and must not modify the organoleptic properties (i.e. colour, smell, texture and taste) of the food. Products intended for food contact shall be labelled as such.



### Protective Gloves Against Cold EN 511:2006 (AS/NZS 2161.5)

The European Standard specifies the requirements and test methods for gloves which protect against conductive cold down to -50 degrees Celsius. This cold can be linked to the climate conditions or an industrial activity.

### **Hand Protection**

### Introduction

<b>GENERAL GLOVE</b>		RIAL US	1										
DISPOSABLE GLC	VES		FABRIC GLO	OVES			LEATH	ER GLO	/ES		CH	EMICAL RESIS	STANT GLOVES
Disposable gloves, using plastic to pro irritants			Constructed using cotton or fabric material, used to insulate the hands from heat or cold. Used for enhanced grip and handling slippery objects			used to from ro	r is a trad protect a ough abra or use in v tions.	against sive su	injuries rfaces.	neo viny han	nufactured fro oprene, polyvin /l etc. These gl ds from corros /ents	yl alcohol or oves protect	
Sup.									The				
GLOVE LINER TYP	PES												
KNITTED		Highly	/ breathable,	close fitting	with	good de	xterity						
SEAMLESS		Avoid	s hand irritati	ons due to r	no se	ams, inci	rease co	mfort					
SEWN & IMPREG	INATED	fabric gloves	ble with seve for good resi s, for enhance	stance to ab	orasio	on. Sewir	ig and ir	npregna	tion p	rocess all	ows tl	he manufactu	uring of thin
COATED/ DIPPED	)	comp	by dipping a knitted or woven cloth liner into the glove compound - the liner ound and adds strength. Compound used enhances the mechanical performanced for different conditions										
GLOVE LINER MA	TERIAL						1						
COTTON	POLYE	STER	NYLON	ACRYLIC		PARA RAMID	HP	PE GLASS FIBRE		5	LEATHER: SMOOTH GRAIN	LEATHER: SPLIT GRAIN	
Comfort / Breathability	Durability		Stretch / Elasticity	Insulation	Resi Hea	Cut High Resistance / Cut Res Heat Comfor Abrasio		stance, .,	Cut R	esistance	oil 8	able, supple, & water ellent	Abrasion Resistance, Durable. Dry gri
DIPPING MATE	RIAL												
NITRILE	NEOPR	ENE	NITRILE FOAM	PU		LAT	EX		PVC			TPR	TPV
Excellent resistance to snag, cut, puncture and abrasion. Dry grip	Dry, wet a grip	nd oil	Oil and wet grip	Good abrasion resistance Dry grip	<u>.</u>	Dry and v	vet grip	Good ab resistanc oily grip		wet and	Impa	ct Protection	Impact Protection
CUFF STYLE													
UNSUPPORTED GLOVES	BEAD	ED	STRAIGHT	PINKED	)	SUPPO GLO		GAUN	TLET	KNITWI	RIST	SAFETY CUFF	SLIP ON CUP
Moulds are dipped directly into a compound material, giving the wearer maximum dexterity. There are two options, unlined or flock- lined with cotton or rayon polyester for improved comfort	Optimised protectior increased strength	n with	Additional length which protects forearm from liquid runoff	Traditional style, improv edge grip fo ease of donr and glove removal	r	A liner is dipped into a compound material. This		Addition length w protects forearm (10cm pl	hich	Securely f gloves in and preve dirt from entering t glove	place ents	Provides additional wrist protection	Easy donning, economical design
				Ŭ				an Se	sandi Tan			PRIDE	Ľ

### **Hand Protection**

# Introduction

Material Features	Cotton	Polyester & Nylon	High Tenacity Nylon	Kevlar	HPPE	Glass Fibre & Nylon	Steel & Synthetic	HPPE, Nylon & Glass	Kevlar Steel
Cut Resistance	Poor	Poor	Average	Very Good	Very Good	Good	Excellent	Very Good	Excellent
Tear Resistance	Average	Average	Average	Excellent	Excellent	Poor	Excellent	Excellent	Excellent
Comfort	Very Good	Very Good	Good	Good	Excellent	Excellent	Poor	Good	Good
Heat Resistance	Good	Poor	Average	Very Good	Poor	Poor	Poor	Poor	Average
Cold Resistance	Good	Average	Good	Very Good	Average	Average	Average	Average	Average
Sweat Absorption	Very Good	Poor	Poor	Average	Good	Poor	Poor	Good	Poor
Elasticity	Poor	Average	Poor	Poor	Poor	Poor	Poor	Poor	Poor
Yarn Costs	Very Low	Very Low	Low	High	High	Low	Medium	High	High



FORCE GREEN WELDING GLOVE 35CM



#### **Features**

- Elbow length glove (35cm)
- Premium quality split cow leather with wing thumb and full cotton liner
- Designed for welding use
- This glove also offers some thermal protection
- Suitable for construction, agriculture, roadworks, welding and manufacturing



**GREEN 5CM CUFF LINED LEATHER GLOVE** Code: GLEGR-0013-PR-000, GL003LEA/WELD5 Colour: Green | Size: 10



#### **Features**

- Premium quality grade AB cow split leather gloves
- Wing thumb
- Fully cotton lined
- These green padded gloves are designed for welding use and offer some thermal protection

FORCE GREEN WELDING GLOVE 35CM

EN 1247 +A1:05 TYP

A + B

Code: **GLEGR-0005-FO-000** Colour: Green | Size: 10

С

EN 388 200

止

4134

#### **PRIDE GREEN 40CM PADDED LEATHER** WELDING GLOVE Code: GLEGR-0014-PR-020, GL004LEA/WELD20 Colour: Green | Size: 10



#### **Features**

- Premium quality grade AB cow split leather gloves
- Wing thumb
- These green padded gloves are designed for welding use and offer some thermal protection

WELDING GLOVE **PRIDE GREEN 40CM PADDED LEATHER** 

**BROWN 20CM CUFF LEATHER GLOVE** WITH FLAME RETARDANT FUR LINING

SUPERIOR LEATHER PADDED 40CM

WELDING GREEN GLOVE



#### **BROWN 20CM CUFF LEATHER GLOVE WITH** FLAME RETARDANT FUR LINING Code: GL014LEA/CHROME/HEAT Colour: Brown | Size: 11



#### **Features**

- Elbow Length 20cm cuff premium grade cow split leather heat resistant / thermal glove
- Reinforced Palm and Thumb
- Flame retardant woollen inner with KEVLAR stitching
- This is designed for heat related operations



### SUPERIOR LEATHER PADDED 40CM WELDING Code: GLEGR-0023-PR-020, GL010WELD20/SUP



#### **Features**

- Premium quality grade AB cow split leather gloves
- Wing thumb
- Fully cotton lined
- These green padded gloves are designed for welding use
- These gloves also offer some thermal protection

**GREEN GLOVE** Colour: Green | Size: 11

#### ANSELL YELLOW WORKGUARD WELDING **GLOVES** Code: GL/43-216ANS Colour: Yellow | Size: 10



### **Features**

- Heavy duty special purpose gloves offering high levels of molten splash resistance
- Thermal protection, provides superior durability and good protection from cuts, punctures and abrasions • Soft inner jersey palm lining and cotton denim cuff
- Comfortable to wear
- Made from tough-wearing leather
- Palm reinforcement for added abrasion resistance
- Used for applications requiring heat resistance, including welding, operating machinery and working in environments with a risk of heat or molten splash

ANSELL YELLOW WORKGUARD WELDING GLOVES








**Body Protection** 

### **Body Protection**

We have a wide selection of fabrics suitable for most industries. These extensively tested and durable fabrics offer outstanding breathability to provide the wearer with ease of movement and comfort, allowing them to complete their jobs safely and to the best of their ability. Our garments are found in South Africa's toughest industries and have been protecting South African workers for more than 20 years. Browse through our fabrics and ensure that you are taking safety and that of your employees seriously.

SANS 1387: 2009 addition 2.1-part 4 approved fabric made up of a 100% cotton satin weave, weighing 270gsm -300gsm. Being 100% cotton, the fabric ensures breathability and comfort. This fabric can withstand a minimum of 50 washes when washed according to approved manufacturers recommendations. In addition, it is zeroflame treated with chemicals giving it flame retardant properties. It is important to note that ironing this fabric after washing reignites the flame retardant properties.

Zeroflame® and Zeroflame ® Acid: A SANS 1387: 2009 addition 2.1-part 4 approved fabric made up of a 100% cotton satin weave and weighing 270gsm approved fabric made up of a 100% cotton satin weater and the second according to **2eroflame** 300gsm. Being 100% cotton, the fabric ensures breathability and comfort. This **2eroflame** fabric can withstand a minimum of 50 washes when washed according to approved manufacturers recommendations. In addition, it is treated with chemicals giving it flame retardant and acid resistant properties. It is important to note that ironing this fabric after washing reignites the flame retardant properties.

An EN approved fabric made up of 100% cotton weave and weighing 235gsm. This is our ultra-cool flame retardant fabric which is used in sub-tropical areas. zeroflame This fabric was initially developed for European companies working in the OGP industry, but since then it has found many other uses. It is EN ISO 11612:2015 approved.

This 100% cotton twill fabric weighs 220gsm. It ensures breathability and is comfortable to wear making it an ideal workwear fabric. It is also SANS 1387: 2009 addition 2.1 part 4 certified.

A fabric made up of a 100% cotton satin weave and weighing 270gsm, the D59 cotton fabric is tough and durable and ensures 100% breathability. In addition, it is also SANS 1387: 2009 addition 2.1 part 4 certified.

Viscose rayon is similar to other natural fibres, such as cotton, even though it is man-made. Made for durability and comfort, this premium acid protection product is a manufactured with cellulose solution which is developed from wood pulp.

Developed and approved in the USA, Vinex ® is a specialised fabric used exclusively in the Aluminum industry due to its ability to resist molten metal splash.

Developed by DuPont (a global powerhouse across numerous industries), Nomex® is an inherently flame retardant fabric due to its 93% meta-aramid, 5% para-aramid and 2% carbon / nylon anti-static make-up. This means the very fibres it is weaved from already have flame retardant properties. This makes its flame retardant properties (amongst others) far greater than most fabrics, particularly flame retardant treated fabrics. Nomex® is often the preferred fabric for F1 racing suits.

Technically complex and impressive, our 350gsm, 98% cotton, 2% carbon fibre flame retardant and anti-static fabric allows an individual to work in environments where both these risks are prevalent, all the while ensuring 100% protection from these elements.













### **Body Protection**

### Introduction

A fabric comprising of 65% / 35% polyester cotton and weighing 235g, this fabric is able to withstand a minimum of 50 washes when washed according to approved manufacturers recommendations. It has been treated to repel water, oil and acid and is an ISO 14419-1998 > grade 5 certified fabric.

Our very popular polycotton blend is available in numerous colours and sold nationwide. This fabric is durable, comfortable, lightweight and flexible. Available in 65/35% and 80/20 % Polyester cotton.

This is a 12oz, 100% cotton denim fabric which is used in various industries and across numerous styles. It is comfortable, durable and brings an element of fashion to workwear.

This is a unique flame retardant, NFPA 2112 UL Certified fabric with APTV: 14 Cal rating. It is comfortable, durable and flexible, and provides all the protection required.

#### Workwear Features:



A pen is an essential part of many workers' daily lives. Most of our garments are fitted with a pen division for this exact reason, allowing workers to easily access and store their pen as they go about their day.



A bar tack is a series of close, dense zigzag stitches used to reinforce areas of stress on garments, such as pocket openings, bottom of a fly opening or buttonholes. This quality feature adds extra durability to our garments.



Our triple stitched seams are fed through a folder by highly skilled and specialised machinists. On most of our garments we use triple stitching on all stress bearing seams to ensure our garments have an added life span.



We use YKK zips, the world's largest zip manufacturer, on most of our garments.



An adjustable cuff is an optional feature for extra comfort which allows the cuff to be adjusted to the individual wearer's size.



Visibility is always a priority thus we offer reflective tape on most of our garments.



The edges of the button holes are covered with a knot to "gimp" the buttonholes which gives garments superior strength.



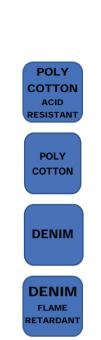
We offer HACCP designed uniforms and work garments for workers in the food and beverage industry.



We use double stitched seams on our garment pockets to ensure the garment is durable and has an extended life span.



We have a range of garments which have added padding to keep the wearer warm in colder environments.





#### Features

- Chest pocket with double stitching and flap
- Two side pockets on jacket
- 40cm concealed YKK zip
- Trousers 38mm hard pull elastic on back
- Trouser 18cm YKK zip
- Hip pockets

#### CONTI SUIT P/COTTON ROYAL BLUE Code: P2219/SZ

Colour: Various | Size: 72cm - 167cm

Black	P2212	Navy	P2216
Emerald Green			P2217
🔲 Grey		Red	P2218
🔲 Khaki	P2215	White	P2220

#### **Specifications**

• 80/20 polycotton 190gsm



FLAME RETARDANT GREEN OVERALL JACKET+ TROUSER Code: P135J DO + P135T DO Colour: Fern Green | Size: Jacket 72- 177 Trouser 72-167

### Features

### Specifications

- Jacket D59 Flame Retardant • Chest Pocket with stud closure and pen pocket division • SABS Approved Fabricc
- Triple stitching on all seams for extra strength
- 25mm reflective tape for increased visibility
- 25mm reflective tape "X" configuration on the back
- Concealed YKK zip
- Trousers
- Triple stitching on all seams for extra strength
- 25mm reflective tape for increased visibility
- Bar tacks on all stress points

FZERO FLAME + ACID 2PC OVERALL



### Features

- Jacket • Concealed Zip front with press stud closure
- One breast procket with flap and concealed press stud closure
- 50mm Silver reflective tape around both arms Trousers
- Concealed zip front with press stud closure
- Two slant side pockets
- 50mm Silver reflective tape around both legs

ZERO FLAME + ACID 2PC OVERALL Code: P1744J DO + P1744T DO Colour: Navy Blue | Size: 72-177

#### Specifications

- D59FA Zero Flame and Acid
- SABS Approved Fabricc






### Features

- Jacket
  Chest pocket with press stud closure and pen pocket division / 25mm
- Flame retardant reflective tape "X"
- configuration on the back
  Triple stitching on all seams for extra strength Trousers
- Half elasticised waistband for comfort
- Bar tacks on all stress points
- Ruler Pocket
- Triple stitching on all seams for extra strength

FLAME RETARDANT OVERALL JACKET+ TROUSER Code: P137J JS & P137T JS Colour: Navy Blue | Size: 72-172

**Specifications** • 100% Cotton D59

• SABS approved fabric



# Notes



### **Foot Protection**

Select PPE offers a wide range of footwear from our network of premium suppliers as well as from our House Brands, contributing to the levels of quality and specifications needed to perform the task at hand, putting your safety first.

### What is safety footwear?

Safety footwear has various levels of protection. It is essential to ensure the correct level of protection depending on the potential hazards involved, to ensure maximum protection.

### Injury risks include:

- Impact from heavy objects, resulting in injuries
- Rolling objects
- Sharp objects risk of puncturing the sole
- Absorption of elements such as water or oil
- Extreme temperatures
- Hazardous chemicals
- Build-up of static electricity

It is important to know that all safety footwear sold in South Africa falls within the scope of the National Regulator for Compulsory Specifications (NRCS) and needs to be approved by this body and/or the SABS.

### Safety footwear is available in a range of options, including:

Safety boots and shoes: the most common types of safety footwear incorporate protective toe caps with many other safety features including slip resistant soles, penetration-resistant insoles and insulation against extreme temperature. Also available as metal free.

Safety trainers: possibly considered more aesthetically appealing by wearers, these look more casual. Some have steel toe caps while others are made of a plastic, referred to as composite toe caps.

Riggers: these have been described as 'a real stalwart of industrial footwear'. A rigger boot is a particular type of pull-on safety boot; the name "rigger" comes from the fact that they were standard issue for workers on the offshore oil rigs in the North Sea, but have been worn by most types of manual worker as a general-purpose work boot in recent times. Concerns with this type of safety footwear have been raised, including a lack of ankle support.

Clogs: these may also be used as safety footwear. They are traditionally made from beech wood and may be fitted with steel toe-caps and thin rubber soles for a quieter tread.

#### Safety footwear features: Toe protection

Toe protection should withstand at least a 200 Joule impact. Joule is a unit of energy and this standard is purposefully specific as something heavy falling from a low height could have a lot less energy than something lighter from a higher point. As well as impacts, the toe area must withstand a resting mass of well over 1000kgs. Most people have heard of steel toe cap boots but the protection doesn't have to be steel. In fact, there are advantages to alternatives. Non-metallic protection may be just as strong, but lighter.

### Insole penetration protection

Sharp objects where we walk and stand are a signifimayt risk not only in the workplace, but also outdoors and at home. Insole protection will guard against nails and other sharp objects. To meet this standard the footwear must be able to resist a penetration force of 1100 Newton. Insole protection is provided as either a stainless-steel insole or as an aluminium insole, or a synthetic anti penetration insole. The Aluminium and Kevlar solutions are the most flexible and lightest, and cover the greatest area of the foot. Kevlar insoles also offer much higher thermal insulation.

### **Foot Protection**

### **Energy Absorption**

Energy Absorption occurs in the heel region of footwear.

### Heat Resistant Outsoles

Heat resistant outsoles are designed to resist 90°C to 300°C for 60 seconds.

### Non-metallic footwear

High demands are placed on protective footwear where the use of footwear containing metal may be problematic. Safety shoes made with non-metallic components are a necessity, for example, working in industries with secured areas or airport sensors. The commonly used metal parts are replaced by textile lacing elements or plastic eyelets, as well as by composite toe caps and insoles.

### Slip Resistance

Slip resistance is considered a 'basic requirement' of all Safety footwear.

Safety footwear may have more features than are listed above, but these are the minimum requirements to meet the requirements of EN ISO 20345.

### **Electrical resistance**

Electrical resistance is an important characteristic of safety shoes. There are two elements that are also relevant when it comes to making the right choice:

- How well the shoe is able to prevent electrostatic charging by diverting this quickly.
- How well the shoe is able to offer protection from electrical shocks.

If you work with electricity, you may be exposed to voltage. Your shoes must have an electrical resistance that prevents excessive electricity from passing through your body.

### Shoes with low electrical resistance

Shoes with a guaranteed low electrical resistance divert the electrostatic charge in a controlled manner. This prevents the accumulation of an excessively high charge (and an uncontrolled and intense discharge). The wearer must be working on a grounded surface in order to facilitate discharge via the shoe.

Depending on your work situation, you will need shoes with a certain resistance. Select PPE offers shoes with two types of electrical resistance: Anti-static and ESD.

### Electrostatic discharge

Electrostatic discharge is important in situations involving danger of explosion (explosives, chemicals, gasses, dust explosion), or if you work with sensitive electronics (microchips, hard drives, etc.). When you move, friction causes an electrostatic charge in your body. Shoes and clothing that are not conductive (enough) may increase this charge. At a certain point, a discharge occurs. An electrical discharge that is too high or uncontrolled may have extremely uncomfortable and sometimes even serious consequences: an explosion due to spark formation, or damage to the electronic products you work with.

### Anti-static protection

Clothing, seating materials, and climate factors may cause a build-up of a static charge of electricity in the body. Some materials in footwear may over insulate the body causing the charge to be held. Then when you touch something the charge may rush from your body quickly causing a spark and a small uncomfortable shock. Anti-static footwear will significantly reduce this effect, but does not offer full protection for exposure to electronics and explosives. You will need Electro-Static Protection for this. Anti-static shoes have an electrical resistance between 0.1 and 1000 Megaohm ( $M\Omega$ ), measured according to EN 20344: 2011 5 10. This value is a compromise between good protection from electrical shocks and sufficient dissipative capacity. These shoes may be worn in many different work environments.

## **Foot Protection**

### Introduction

### **Electro-Static protection**

Electro-Static Dissipative (ESD) shoes have an electrical resistance between 0.1 and 100 (M $\Omega$ ), measured according to BS EN 61340-4-3: 2002 (IEC 61340-4-3:2001). ESD shoes are thus guaranteed to have an extremely low electrical resistance under any conditions in order to prevent a strong, uncontrolled electrostatic charge.

### Selecting the correct footwear for the hazard / risk

Knowing the specific needs of your environment is a key consideration when selecting safety footwear. Is there a potential risk from falling objects, sharp surfaces or metals, or are chemicals or electrical hazards a potential risk?

Hazard / Risk	Considerations
Falling objects	Toe cap protection – steel or composite
Sharp objects (sole penetration)	Steel or synthetic insole protection
Metatarsal injury (crush risk)	Metatarsal protector covering the bridge of the foot
Slippery surfaces	Non-slip sole
Acids / alkalis / chemicals	Acid / alkali / chemical resistant sole; know which type of acid / chemical is being used.
Heel / ankle support	Ankle protection; lace ups; shock absorbing heels
Molten metal	Foundry boots; calf protection
Extreme temperatures	Heat resistant soles, fur linings
Minor irritant substances	Rigger boots provide extra coverage, but limited ankle support

### Selecting the correct footwear by industry / application

As well as considering the hazards / risks involved in the selection of safety footwear, the type of industry should also be considered. As an example, the construction and healthcare industries will have very different needs.

Industry	Needs	Recommended
Agriculture	Protective toe caps and insoles; anti-static and anti-slip soles; waterproof properties	Safety boots with insole (PVC)
Catering	Shock absorbent heel; anti-slip sole; easy to clean / machine washable	Washable safety shoes (PVC)
Construction	Protective 200 Joule toe caps and insole protection; secure fit; support	Standard safety boots
Foundry (Welders)	Secure top preventing hot material falling onto feet; quick release buckles	Foundry boots; welder safety shoes
Healthcare	Non-slip sole; shock absorbent heel; comfortable sole; easy-clean / machine washable	Washable slip on safety shoe/clog
Laboratory / chemical handling	Chemical resistance (EN 13832-2; 13832-3)	Chemical resistant safety footwear with chemical resistant soles for less hazardous environments
Warehouse	Protective toe cap; anti-static and anti-slip sole; oil and acid / alkali resistance	Safety boots / shoes to suit warehouse activities / environment

### Other selection considerations:

- Impact and Compression Ratings
- Comfort and Convenience
- Employee consultation
- Try before you buy
- Best fit
- Cost over Quality

## **Foot Protection**

### Safety Footwear Standards:

### EN ISO 20344:2011:

Specifies methods for testing footwear designed as personal protective equipment.

### EN ISO 20345:2011:

This international standard specifies basic and additional (optional) requirements for safety footwear used for general purposes. It includes, for example, mechanical risks, slip resistance, thermal risks, ergonomic behaviour. The toecap protects the wearer's toes against risk of injury from falling objects and crushing when worn in work environments where potential hazards may occur. The midsole protects against the foot being pierced by underfoot objects.

The classification system used to identify the protection provided by the footwear is listed below:

Safety Category	Meanings
SB (Basic Requirement)	The presence of a safety toecap providing protection against impact injury to the toes caused by falling objects. Level of protection provided is 200 Joules. Prevention of compression injury of the toes if trapped under a heavy object. Level of this protection is 15kN.
SBP	As SB standard plus penetration resistance.
S1	As SB standard plus closed seat region, antistatic properties, resistance to fuel oil and energy absorption of heel.
S1P	As S1 standard plus penetration resistance.
S2	As S1 standard plus water penetration and water absorption resistance.
\$3	As S2 standard plus cleated outsole and penetration resistance.
S4	200 Joule toecap protection. All rubber or all polymeric footwear with antistatic properties. Resistance to fuel oil, energy absorption of heel and closed seat region.
\$5	As S4 standard plus cleated outsole and penetration resistance.
РВ	Toe protection tested to 100 Joules
ОВ	No protective toe cap

### Markings

Warkings		
5	HRO	Resistance to high heat 300°C
Outsole	FO	Resistance to fuel oil (hydrocarbons)
Whole Footwear	E	Heel energy absorption 20 Joules
	Р	Penetration resistance 1100 Newtons
	CI	Insulation against cold
	WR	Water resistant
	А	Electrical properties: Antistatic footwear
	Μ	Metatarsal Protection
	AN	Ankle Protection
Upper	WRU	Water penetration and absorption upper

### EN ISO 13287:2012:

This European Standard specifies a method of test for the slip resistance of conventionally soled safety, protective and occupational footwear. It is not applicable to special purpose footwear containing spikes, metal studs or similar. The item of footwear to be tested is put on a surface, subjected to a given normal force and moved horizontally relative to the surface. The frictional force is measured and the dynamic coefficient of friction is calculated. If the outsole passes both the ceramic tile test (SRA) and the steel floor test (SRB) it is marked as SRC.

Slip Resistant Markings		
	SRA	Passes SRA slip resistant standards: tested on ceramic tile with a diluted soap solution.
	SRB	Passes SRB slip resistant standards: tested steel contamination with glycerol.
	SRC	Passes SRC slip resistant standards: tested on ceramic tile contamination with a diluted soap solution and smooth steel contamination with glycerol. (SRA+SRB = SRC)

Sole	Sole Material		
N	Nitrile Sole	Nitrile rubber is a synthetic rubber copolymer of acrylonitrile and butadiene. It is used in the protective industry due to its resistance to fuel and oils. Nitrile rubber is more resistant to oils and acids than natural rubber, but has inferior strength and flexibility and has greater puncture-resistance than natural rubber.	
PU	Polyurethane (PU) Sole	Polyurethane is a synthetic soling material. It is flexible and lightweight. Resistant to 90°C heat, oil, low concentration acids/alkalis and solvents. With dual density (PU/PU), you are given an inner foam layer and harder outer layer to ensure comfort and durability. Resistant to 120°C heat, oil, low concentration acids/alkalis and solvents. * (* If marked HRO then 300°c)	
R	Rubber Sole	The material generally identified as rubber is vulcanised caoutchouc. Caoutchouc is produced from the latex sap collected from caoutchouc trees. Because unvulcanised caoutchouc breaks when cold and stinks when warm, it is vulcanised which also makes it into a durable raw material. Resistant to 200°C heat, oil, low concentration acids/alkalis and solvents. * (* If marked HRO then 300°c)	
VR	Vulcanised Rubber Sole	Vulcanisation is a chemical process for converting rubber or related polymers into more durable materials. Heat and pressure cause the rubber to crosslink and expand which fully vulcanises the sole. The sole is moulded into a very specific outer sole shape.	
PVC	PVC Sole	Polyvinyl Chloride is a water-resistant polymer resistant to minerals, vegetable oil and fats, animal by-product, manure, disinfectants and various chemicals. Resistant to 90°C heat, oil, low concentration acids/alkalis and solvents.	
PVN	PVC / Nitrile Sole	Polyvinyl Chloride is combined with the tough rigid material Nitrile to produce a harder wearing sole unit. Resistant to 100°C heat, oil, low concentration acids/alkalis and solvents	
RPU	Rubber outsole / PU Interlayer	Rubber and polyurethane combining to ensure a hardwearing comfortable light sole.	
TPU	Thermoplastic Polyurethane (TPU) Sole	TPU provides a softer, more flexible material for high quality soles in hiking boots and safety footwear. TPU offers superior wear resistance and abrasion resistance.	

# **Foot Protection**

Upper	
Leather	Leather is a processed and refined natural product. The many positive properties of leather make it well suited as a material to make most of Safety footwear. It is chosen because of its durability, elasticity and its ability to keep its shape. Leather has an ability to hold heat whilst also resisting moisture. Leather boots are supportive and typically last longer and are a good choice when working in harsh conditions.
Leather/Mesh	Leather/Mesh uppers is where the upper is crafted from a synthetic mesh material and overlaid with stitched leather. The benefits of having leather and mesh, allows for breathable footwear, particularly in industries where the wearer is on their feet all day. These materials may often be water-resistant treated; given longer life. Nylon mesh and leather combination boots are ideal for warmer weather because they are lightweight, flexible and breathable.
Nubuck	Nubuck is a top-grain rawhide leather giving strength, thickness and resistance to wear. It is a particularly fine leather that has been lightly sanded on the grain side and therefore been given a satiny character. Fine calfskins and cowhides are usually used for Nubuck leather. It is ideal in footwear because it remains water-resistant for a long time after waxing. The material is extremely supportive and a good choice for tough working comfort.
Suede	Suede is a generic term for a type of leather with a roughened surface that is sanded onto the flesh or grain side of the leather. Suede is made from grainy hide or from flesh splits; the flesh side is sanded and lies on the outside. Suede flesh split hides are usually understood to mean that the side facing the grain side is worked.
PVC	Polyvinyl Chloride is a water-resistant polymer resistant to minerals, vegetable oil and fats, animal by-product, manure, disinfectants and various chemicals.
Nitrile	Nitrile rubber is a synthetic rubber copolymer of acrylonitrile and butadiene. It is used in the protective industry due to its resistance to fuel and oils. Nitrile rubber is more resistant than natural rubber to oils and acids, but has inferior strength and flexibility and has greater puncture-resistance than natural rubber.
Soft shell	Soft Shell is a tightly woven fabric renowned for its breathability, and coated with a durable water repellent (DWR) finish.
Synthetic Leather	These are materials other than genuine leather which are designed to look and function like leather.

# **Foot Protection**

# Introduction

Features		
Steel Insole	A steel shank in the midsole offers underfoot protection with a penetration resistance of 1100 Newtons.	
Composite Cap	Non-metallic, lightweight protection for the toes.	
Anti- Penetration Synthetic Insole	Non-metallic, lightweight underfoot protection against sharp objects.	
Speed Lacing	These are hooks at the top of the boot allowing the wearer to put on and remove footwear with speed and ease.	
Pull on loop at rear or side	Allows wearer to put on and remove footwear with speed and ease.	
Goodyear Welt	The upper and sole are heat-sealed and stitched together creating a durable last. Tough meta is used (similar to a staple) to fasten the upper and welt in the internal part of the shoe.	
Bump Cap	Protects the toe cap from damage and scuffing promoting longer wear.	
Gusset Tongue	Prevents debris from entering footwear	
Padded Collar	Provides wearer comfort and protects the Achilles tendon	
Padded tongue	A padded tongue provides excellent wearing comfort and prevents painful pressure points on the foot.	
Perforated upper	Perforations provide air circulation in the shoe making the footwear comfortable to wear.	
Metatarsal Protection	Protects the metatarsal area of the foot.	
Heel kick panel	A kick panel on the heel of the boot allows for quick and easy removal of footwear.	
Side Zip	Quick access side-zip allows wearer to put on and remove footwear with speed and ease.	
Alignment loop on tongue	Alignment of the tongue on footwear allows for comfortable wear at pressure points, preventing rubbing in the footwell.	
Twin gusset	Dual elasticated gussets for simple pull-on wear.	
Antibacterial foot bed	Prevents the build-up of bacteria within the footwear giving longer product life.	

# **Foot Protection**

Types of Eyelets			
D-Ring lace holds	Industrial standard heavy-duty metal D-Ring lace holds	00	
Hexagonal eyelets	Industrial standard heavy duty hexagonal metal eyelets		
Non-metallic eyelets	Non-metallic components are used in metal free footwear, eyelets are usually made of a heavy-duty plastic or synthetic material.	00	
Loop-lacing	An alternative to eyelets, giving a lighter weight, non-metallic, heavy duty textile or synthetic lacing system.		
Perforated eyelet	The eyelets are perforated directly into the leather. Ideal for lighter duty environments.		

### Size Chart:

USA	UK	EUROPE
6	5	38
7	6	39
8	7	41
9	8	42
10	9	43
11	10	45
12	11	46
13	12	47
14	13	48
15	14	49

### **Foot Protection**

### Introduction

### Diagram of Typical Safety Shoe (with Anti-penetration insole)



DIP - Direct Injection Process)

PRIDE MAWENZI 300 DEGREE STC BOOT



### PRIDE MAWENZI 300 DEGREE STC BOOT Code: VLEBL-0001-PR-SZ Colour: Black | Size: 5-13



#### Features

- Breathable and comfortable Taibrelle lining
- High Density Nitrile Rubber heat-resistant (300°C)
- sole which is Slip and Abrasion resistant
- Steel Toe Cap (200 Joule Impact Resistance
- Low Density PU midsole for excellent shock absorption
   and comfort



PRIDE GAHINGA 300°C NSTC BOOT Code: VLEBL-0030-PR-SZ Colour: Black | Size: 5-16



### Features

- Smooth premium grain buff print leather upper
- Breathable and Comfortable Non-Woven lining
- Penetration resistant insole
- High Density Nitrile Rubber heat-resistant (300°C) sole which is Slip and Abrasion resistant
- Non-Metallic Composite Toe Cap (200 Joule Impact Resistant)
- Low Density PU midsole for excellent shock absorption
   and comfort





#### Features

- The all leather upper is cut from 2.0 2.2mm chrome tanned, Full Grain Bovine sides, which are strong and have high wearing durability
- The 8mm thick rubber sole is heat resistant up to 300°C
- The midsole is from a lightweight flexible, soft
   polyurethane
- The steel toe cap is imported and complies with the SABS specification to withstand an impact load of 200 joule

SMELTERS KEVLAR BOOT Code: **P1773** Colour: Black | Size: 5-15





# Notes




STRAPPED SHORT LEATHER SPATS

**PIECE LEATHER APRON** 

-



#### **Features**

- Chrome Leather
  Leg and knee guard
- 3 x straps

**Specifications** • Lens conforms to CE

Code: **P122** 

**STRAPPED SHORT LEATHER SPATS** 

Colour: Grey Size: Universa

#### **Features**

• Neck strap and buckle for adjustments • Made from chrome leather

**1 PIECE LEATHER APRON** 

Code: **P574** 

**Specifications** 

Colour: Leather Chrome Grey | Size: 118 x 60cm

- Complies with the requirements of: Directive 89/686/EEC
- Cow hide split Leather

EATHER BIB TOP APRON



### **Features**

• Protection in defence of welding and grinding sparks and spatter

**LEATHER BIB TOP APRON** Code: **P106** Colour: Leather Chrome Grey | Size: 60 x 110cm

**Specifications** • SANS 316



#### Features

- Full Calf length
  Specially constructed for the hot metal industry with flame retardant yarn
- A fine needle count creates a density in the knit, which prevents molten matter from penetrating the sock or attaching itself to the surface

**SMELTER SOCKS** Code: **P1499** Colour: Brown | Size: Universal

- Specifications Compliant with SABS 1423-1/1987 Flammability Requirements Category 1
- Reinforced toe and heel





### **Available Stores:**

### Westrand Bolts & Nuts

9 Duncan Road, Randfontein 1760 +27 (0)82 961 1432

### Paint Shuttle

Riverside Industrial, 9 Waterlilly Street, Unit 27, Riverside Circle Nelspruit +27 (0)83 776 8982

### Jack's Paint Randfontein

232 Harred Road, Randfontein +27 (0)11 693 5048 \_\_\_\_

### Jack's Paint Bryanston,

Shop 4&5 Grosvenor Crossing, Cnr William Nicol & Grosvenor Street Bryanston +27 (0)10 599 0204

### HJD Printing & Mining Supplies Loseberg Business Park 56a Loseberg Avenue

Fochville +27 (0)83 781 3309

Build It Knysna 8 New Street, Waterfront Park Knysna +27 (0)44 382 1132

# Safg@V01/TM STORE IN STORE CONCEPT

### **FOR MORE INFORMATION CONTACT: +27(0) 79 871 5325**

#### **Head Office**

11 Bussing Street, Aureus, Randfontein, South Africa, 1760 +27 (0)11 296 3600 +27 (0)11 296 3724

### Select PPE Retail Stores

Randfontein Shop C, 92C Main Reef Road, Randfontein +27 (0)11 296 3670

#### Rustenburg

Shop #2 Midas Complex Cnr of 1st Avenue & R104 (Old Pretoria Road) Rustenburg, 0299 +27 (0)11 296 3691

Sishen The Goodies Building, Industrial Area, Cnr of Ian Fleming & Ystererts Street, Kathu, 8446 +27 (0)11 296 3755

Paarden Eiland 46 Shropshire Street, Cnr of Service Road, Paarden Eiland, 7405 +27 (0)21 476 0999

Welkom 132 Constantia Street, Welkom, 9459 +27 (0)11 296 3764

#### **Commercial Centre**

11 Bussing Street, Aureus , Randfontein, South Africa, 1760 +27 (0)11 296 3600

#### **Select PPE Sales Region**

Kwa-Zulu Natal +27 (0)82 895 4854

Western Cape +27 (0)82 895 4920

Free State +27 (0)72 137 0300

Northern Cape +27 (0)82 327 7907

Mpumalanga +27 (0)72 137 0300

Vaal Triangle +27 (0)82 888 9225

North West +27 (0)82 327 7907

Limpopo +27 (0)72 137 0300

Eastern Cape +27 (0)82 895 4920

National Sales +27 (0)82 327 7907

Warehouse & Direct Sales George Unit 33 PW Botha Blvrd Tamsui Industria, George Industrial, +27 (0)11 296 3602

### Zambia Office & Warehouse Kitwe

Heavy Industrial Area Plot 5408, Kitwe, Zambia +26 (0)21 221 0917

#### Zambia Retail Information

Kitwe Plot No 5408, Natwange Road, Heavy Industrial Area Kitwe, Copperbelt Zambia +26 (0)21 221 0917

Ndola Jacaranda Mall, Unit 14 Ndola, Zambia +26 (0)21 265 0356

#### Zambia Sales

Copperbelt, North Western, Luapula, Muchinga Provinces +26 (0)97 125 5877

Lusaka Southern, Eastern, Western, Central +26 (0)97 477 8490

**Botswana Sales** Gaborone +267 (0)730 11717

